RESEARCH

Open Access

Association between COVID-19 risk-mitigation behaviors and specific mental disorders in youth



Kevin P. Conway^{1*}, Kriti Bhardwaj², Emmanuella Michel¹, Diana Paksarian¹, Aki Nikolaidis², Minji Kang², Kathleen R. Merikangas¹ and Michael P. Milham^{2,3}

Abstract

Background Although studies of adults show that pre-existing mental disorders increase risk for COVID-19 infection and severity, there is limited information about this association among youth. Mental disorders in general as well as specific types of disorders may influence the ability to comply with risk-mitigation strategies to reduce COVID-19 infection and transmission.

Methods Youth compliance (rated as "Never," "Sometimes," "Often," or "Very often/Always") with risk mitigation was reported by parents on the CoRonavlruS Health Impact Survey (CRISIS) in January 2021. The sample comprised 314 female and 514 male participants from the large-scale Child Mind Institute Healthy Brain Network, a transdiagnostic self-referred, community sample of children and adolescents (ages 5–21). Responses were summarized using factor analysis of risk mitigation, and their associations with lifetime mental disorders (assessed via structured diagnostic interviews) were identified with linear regression analyses (adjusted for covariates). All analyses used R Project for Statistical Computing for Mac (v.4.0.5).

Results A two-factor model was the best-fitting solution. Factor 1 (avoidance behaviors) included avoiding groups, indoor settings, and other peoples' homes; avoidance scores were higher among youth with any anxiety disorder (p = .01). Factor 2 (hygiene behaviors) included using hand sanitizer, washing hands, and maintaining social distance; hygiene scores were lower among youth with ADHD (combined type) (p = .02). Mask wearing was common (90%), did not load on either factor, and was not associated with any mental health disorder.

Conclusion and relevance Although most mental disorders examined were not associated with risk mitigation, youth with ADHD characterized by hyperactivity plus inattention may need additional support to consistently engage in risk-mitigation behaviors. Enhancing risk-mitigation strategies among at-risk groups of youth may help reduce COVID-19 infection and transmission.

Keywords Risk mitigation, COVID-19, Youth, CRISIS, Anxiety, ADHD

³ Center for Biomedical Imaging and Neuromodulation, Nathan S. Kline Institute for Psychiatric Research, Orangeburg, NY, USA



This is a U.S. Government work and not under copyright protection in the US; foreign copyright protection may apply 2023. **Open Access** This article is licensed under a Creative Commons Attribution 40 International License, which permits use, sharing, adaptation, distribution and reproduction in any medium or format, as long as you give appropriate credit to the original author(s) and the source, provide a link to the Creative Commons licence, and indicate if changes were made. The images or other third party material in this article are included in the article's Creative Commons licence, unless indicated otherwise in a credit line to the material. If material is not included in the article's Creative Commons licence and your intended use is not permitted by statutory regulation or exceeds the permitted use, you will need to obtain permission directly from the copyright holder. To view a copy of this licence, visit http://creativecommons.org/licenses/byl4.0/. The Creative Commons Public Domain Dedication waiver (http://creativecommons.org/publicdomain/ zero/1.0/) applies to the data made available in this article, unless otherwise stated in a credit line to the data.

^{*}Correspondence:

Kevin P. Conway

kevin.conway@nih.gov

¹ Genetic Epidemiology Research Branch, National Institute of Mental

Health, 35 Convent Drive, Building 35A, Bethesda, MD 20892-3720, USA

² Center for the Developing Brain, The Child Mind Institute, New York, NY, USA

Introduction

The COVID-19 pandemic constitutes an ongoing global public health threat. SARS-CoV-2 is a highly contagious virus that transmits mainly through inhalation of airborne droplets and transfer from direct contact with surfaces that are contaminated. Public health officials across the world initially responded to this threat by urging people to follow several risk-mitigation strategies to reduce the chance of infection and transmission. Adults and children alike were urged to avoid close contact, maintain at least 6-feet of physical distance from others, wear face masks in public, engage in frequent and intensive hand washing, adhere to stay-at-home orders, and self-isolate when exhibiting symptoms of infection [1]. Despite facing some resistance, such efforts have been associated with a reduction in COVID-19 transmission [2–4].

There is growing evidence regarding the potential impact of mental health disorders on COVID-19 risk. Studies of adults show that pre-existing mental disorders are associated with increased risk of COVID-19 infection [5], severity [6–9], and mortality [7–12]. A recent study showed that individuals with substance use disorders are also at increased risk of COVID-19 infection, hospitalization, and death [8, 9]. These findings have been largely confirmed by several meta-analyses [7–9, 13].

Accordingly, the Centers for Disease Control and Prevention (CDC) designated mental and behavioral health disorders among the pre-existing conditions that increase vulnerability to COVID-19 illness [14]. An important effect of this recognition is greater priority in receiving vaccines and boosters to protect individuals and reduce community spread. Included in this list are disorders that typically affect children, such as neurodevelopmental disorders like autism spectrum disorder and ADHD. However, there is scant research on the role of mental disorders in COVID-19 vulnerability among youth. One recent study of electronic health records among patients (aged 2 months to 103 years) in Israel found that COVID-19 infection was associated with ADHD (but no other psychiatric diagnosis examined), male gender, age below 20 years, and low-medium SES group [15]. Interestingly, the association between ADHD and COVID-19 infection in this sample was especially elevated among youth (ages 5-20) and untreated ADHD cases of any age. Additional research on youth with a range of mental disorders is needed to understand the potential mechanisms associated with COVID-19 vulnerability. In particular, the ability of youth to adhere to risk-mitigating practices may differ by the key phenomena underlying mental disorders such as inattention, anxiety, fear, impulsivity, etc. To our knowledge, no studies have investigated COVID-19 risk-mitigation adherence among youth with mental disorders. This study examined associations between parent-reported COVID-19 risk-mitigation practices and specific mental disorders among female and male youth from the Healthy Brain Network (HBN) in the New York City metropolitan area.

Methods

Sample

Participants were recruited from the ongoing HBN initiative that seeks to create and share a 10,000-participant biobank of data from children and adolescents ages 5-21 (hereafter referred to as youth) from the New York City area [16]. Data collected include psychiatric, cognitive, behavioral, genetic, and lifestyle information as well as MRI and EEG neuroimaging. The HBN collection sites are on Staten Island, in Midtown Manhattan, and in Harlem. As part of the HBN survey battery, youth and their parents/guardians completed a variety of age-based questionnaires assessing basic demographic characteristics, dimensional assessments of domains associated with mental health, substance use, and socioeconomic status. For youth under the age of 11, a trained research assistant read and explained individual items and collected responses. HBN's latest data release includes 4139 participants; data are available to researchers by registering for a data usage agreement (http://fcon_1000.projects.nitrc. org/indi/cmi_healthy_brain_network/Pheno_Access. html#DUA). The study was approved by the Chesapeake Institutional Review Board (https://www.chesa peakeirb.com/). Prior to conducting the research, written informed consent is obtained from participants ages 18 or older. For youth younger than 18, written consent is obtained from their legal guardians and written assent obtained from the youth.

Between April and July 2020 (Wave 1), parents of HBN youth were invited to complete the CoRonavIruS Health Impact Survey (CRISIS) [17] about their child via Research Electronic Data Capture (REDCap). The CRISIS was designed and piloted at the beginning of the COVID-19 pandemic to assess mental and behavioral health, lifestyle behaviors, and sources of stress induced by the COVID-19 epidemic. In total, parents of 1780 HBN participants completed the Wave 1 survey. Parents were then invited to complete a modified version of the CRISIS in January 2021 (Wave 2). The Wave 2 modifications included questions on frequency of compliance with COVID-19 risk-mitigation practices. The current study sample included 314 female and 514 male youth whose parents completed the CRISIS at Wave 2.

Measures

Measures included youth age at Wave 2, sex, race/ethnicity, family structure, family socioeconomic status (SES), and consensus diagnosis. Age, sex, race/ethnicity (Caucasian, African American, Hispanic, Asian), and family structure (indicator of single caregiver household) were reported by parents/caregivers during a structured clinical history interview. Family SES was measured by the Barratt Simplified Measure of Social Status, which is based on parent/caregiver reports of parent/caregiver education and occupation [18]. Continuous scores are generated with higher scores indicating higher SES. In single caregiver families, scores were based on that caregiver alone. SES scores were subsequently grouped into tertiles to determine low, middle, and high.

Diagnostic interviews were conducted using the computerized Kiddie Schedule for Affective Disorders and Schizophrenia [19] (KSADS-COMP) that was administered to parents by an experienced research clinician or social worker. Following Diagnostic and Statistical Manual of Mental Disorders, Fifth Edition (DSM-5) criteria, consensus lifetime diagnosis was achieved by two study psychiatrists based on these interviews and other symptomatic information such as standardized rating scales. Up to 10 separate diagnoses were allowed per youth. Diagnoses were grouped into the following categories: attention deficit hyperactivity disorder inattentive/hyperactive type [ADHD-I), ADHD combined type (ADHD-C), autism spectrum disorder, any depressive disorder (major depressive disorder [MDD], persistent depressive disorder [PDD], disruptive mood dysregulation disorder [DMDD], depressive disorder due to another medical condition, unspecified depressive disorder, substance/ medication-induced depressive disorder, other specified depressive disorder, other (or unknown) substanceinduced disorders), any anxiety disorder (unspecified anxiety disorder, generalized anxiety disorder [GAD], separation anxiety, social anxiety, specific phobia, agoraphobia, panic disorder, selective mutism, other specified anxiety disorder), and any other behavior disorder (oppositional defiant disorder, conduct disorder, intermittent explosive disorder, or other specified disruptive, impulsecontrol disorder).

Seven separate COVID-19 risk-mitigation practices among youth were measured via parent report at Wave 2 of CRISIS administration. Specifically, parents were asked with respect to the past two weeks "To what extent has your child been taking the following steps to prevent infection or spread of the virus? Wearing a mask or face covering in public; Wearing gloves in public; Washing hands; Using hand sanitizer; Staying at least six feet away from others; Avoiding visits to other people's homes; Avoiding group in-person activities; Avoiding indoor public places (e.g., stores) when possible." Responses were rated as "Never," "Sometimes," "Often," or "Very often/Always."

Analysis

Primary analyses were conducted using the parent CRI-SIS survey conducted in January 2021. This survey was limited to the 1578 past HBN participants (2015–2020; total: 3600) that completed an initial survey in April-June 2020 (Wave 1). 955 parents completed the survey in 2021. Youth who did not complete enough of the HBN study to yield a consensus DSM diagnostic profile based on the KSADS-COMP and licensed clinical evaluators, were removed. Five youths with missing SES data were also removed. The final analytic sample comprised 314 female and 514 male youth between ages 5–21 years (N=828). Sample characteristics did not differ by study-completion status (see Supplement). All statistical analyses were conducted using The R Project for Statistical Computing for Mac [20].

Responses to the 7 risk-mitigation practices were summarized using factor analysis, and model fitness was evaluated by parallel analysis. Associations between the resulting factors and lifetime mental disorders were identified with linear regression analyses. Three models were used in the analysis: unadjusted, adjusted for demographics (age, sex, SES, single caregiver, and race/ethnicity), and additionally adjusted for comorbid mental disorders. Each factor underwent the three-model analysis to examine the associations between specific mental disorders and each derived factor of risk-mitigation behaviors.

Results

Table 1 presents the number and percentages of youth who "very often/always" engaged in the 7 risk-mitigation behaviors, by demographic characteristics. Overall, the percentage of mask wearing "very often/always" was high (90%), and higher among females and among African American and Hispanic youth. The overall percentage of "very often/always" maintaining social distance, using hand sanitizer, and washing hands was 46%, 46%, and 59%, respectively. These behaviors differed significantly by race, as the percentages were elevated among African Americans and Hispanics and lower among Caucasians. Further, maintaining social distancing "very often/ always" was positively associated with age and negatively associated with SES, as was washing hands "very often/ always." The overall percentages of avoiding other people's homes, avoiding in-person groups, and avoiding indoor public places "very often/always" was 58%, 46%, and 43%, respectively. These were similar across demographic factors.

The correlations among the risk-mitigation items appear in Fig. 1. All correlations were positive and ranged from 0.09 to 0.63. Mask wearing correlated weakly (r < 0.31) with all other items. Maintaining social

	Total analytic sample	COVID-19 risk-mitigation behaviors ¹								
		Mask wearing	Maintaining social distance	Using hand sanitizer	Washing hands	Avoiding other people's homes	Avoiding in-person groups	Avoiding indoor public places		
Sex		*								
Male	514 (62%)	452 (88%)	223 (43%)	225 (44%)	297 (58%)	307 (60%)	228 (44%)	224 (44%)		
Female	314 (38%)	293 (93%)	149 (47%)	159 (51%)	195 (62%)	174 (55%)	150 (48%)	136 (43%)		
Age (years)			*							
5–6	20 (2%)	19 (95%)	6 (30%)	10 (50%)	16 (80%)	13 (65%)	6 (30%)	9 (45%)		
7–9	217 (26%)	193 (89%)	85 (39%)	105 (48%)	136 (63%)	135 (62%)	98 (45%)	96 (44%)		
10-12	302 (36%)	273 (90%)	134 (44%)	133 (44%)	171 (57%)	162 (54%)	132 (44%)	130 (43%)		
13–15	178 (21%)	161 (90%)	86 (48%)	83 (47%)	101 (57%)	111 (62%)	93 (52%)	82 (46%)		
16+	111 (13%)	99 (89%)	61 (55%)	53 (48%)	68 (61%)	60 (54%)	49 (44%)	43 (39%)		
Family struc- ture			*				*			
Single caregiver	70 (8%)	66 (94%)	40 (57%)	37 (53%)	45 (64%)	44 (63%)	42 (60%)	33 (47%)		
SES ⁴			*		*					
Low	58 (7%)	54 (93%)	32 (55%)	31 (53%)	41 (71%)	33 (57%)	33 (57%)	25 (43%)		
Middle	153 (18%)	138 (90%)	80 (52%)	77 (50%)	102 (67%)	83 (54%)	76 (50%)	65 (42%)		
High	617 (75%)	553 (90%)	260 (42%)	276 (45%)	349 (57%)	365 (59%)	269 (44%)	270 (44%)		
Race		*	*	***	***					
Caucasian	444 (54%)	390 (88%)	174 (39%)	174 (39%)	226 (51%)	249 (56%)	189 (43%)	195 (44%)		
African American	99 (12%)	96 (97%)	57 (58%)	60 (61%)	70 (71%)	61 (62%)	55 (56%)	46 (46%)		
Hispanic	71 (9%)	66 (93%)	42 (59%)	40 (56%)	49 (69%)	35 (49%)	33 (46%)	26 (37%)		
Asian	27 (3%)	24 (89%)	11 (41%)	12 (44%)	17 (63%)	18 (67%)	10 (37%)	12 (44%)		
Other	158 (19%)	140 (89%)	73 (46%)	79 (50%)	109 (69%)	100 (63%)	76 (48%)	71 (45%)		
Unknown	29 (4%)	29 (100%)	15 (52%)	19 (66%)	21 (72%)	18 (62%)	15 (52%)	10 (34%)		
Site ⁵										
Staten Island ⁶	288 (35%)	266 (86%)	124 (43%)	139 (48%)	164 (57%)	153 (53%)	126 (44%)	114 (40%)		
Midtown	210 (25%)	197 (90%)	101 (48%)	89 (42%)	123 (59%)	124 (59%)	102 (49%)	100 (48%)		
Harlem	322 (39%)	304 (93%)	144 (45%)	151 (47%)	199 (62%)	200 (62%)	147 (46%)	143 (44%)		

Table 1. Participant Demographics by COVID-19 Risk-Mitigation Items

¹ Defined as "Very often/Always" according to the original responses of "Never," "Sometimes," "Often," or "Very often/Always." Chi-Square group differences are represented by asterisks; * p < 0.05, ** p < 0.01

⁴ Barratt total score was divided into tertiles: Low (3-24), medium (25-45), high (46-66)

 5 Mobile Research Vehicle (MRV) site not shown in table (N = 8, % = 1)

⁶ Combined Staten Island site and Staten Island Richmond University Medical Center site

distance correlated moderately (r=0.38 to r=0.44) with using hand sanitizer, avoiding other people's homes, avoiding in-person groups, avoiding indoor public places, and washing hands. Using hand sanitizer correlated strongly (r>0.63) with washing hands and weakly (r<0.14) with avoiding other people's homes, avoiding in-person groups, and avoiding indoor public places. Washing hands correlated weakly (r<0.21) with avoiding other people's homes, avoiding in-person groups, and avoiding indoor public places. The three avoidance items—avoiding other people's homes, avoiding in-person groups, and avoiding indoor public places—were moderately to strongly intercorrelated (r=0.53 to r=0.60).

Results from the parallel analysis (Fig. 2) show that a two-factor model was the best-fitting solution. That is, a two-factor solution explained more variance than what would be expected due to chance based on a null distribution of eigenvalues. Results from the factor analyses are shown in Fig. 3. The first factor (avoidance behaviors)

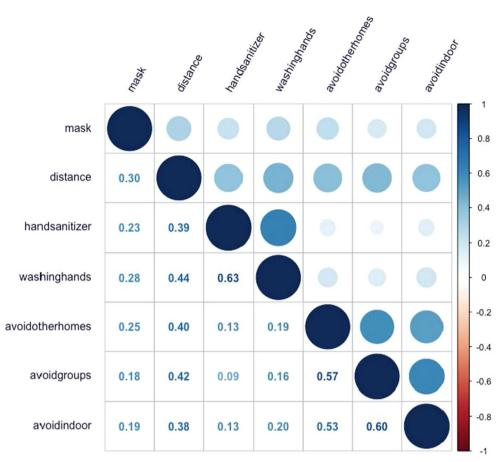


Fig. 1 Correlation Matrix for COVID-19 Risk Mitigation Items

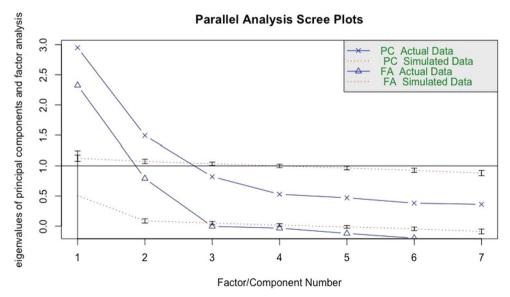


Fig. 2 COVID-19 Risk-Mitigation: Results from Parallel Analysis

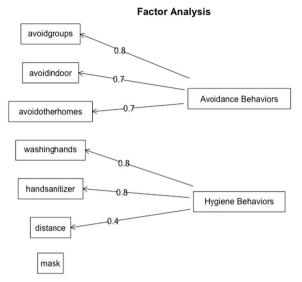


Fig. 3 COVID-19 Risk-Mitigation: Results from Factor Analysis

included avoiding groups, indoor settings, and other peoples' homes. This factor accounted for 27.7% of the cumulative variance. The second factor (hygiene behaviors) included using hand sanitizer, washing hands, and maintaining social distance. The addition of this factor increased the cumulative variance explained to 49.8%. Mask wearing loaded poorly on each factor, a finding consistent with the weak individual correlations with this item. Further, its inclusion to the model did not meaningfully improve the fit or the amount of variance explained. For these reasons, mask wearing was analyzed subsequently as a separate item.

Table 2 presents the results from the regression analyses of associations between the two resulting factors (and, separately, mask wearing) and mental disorders. The table presents results from the unadjusted model, model (a) that adjusted for demographics, and model (b) that adjusted for demographic variables and comorbid mental disorders. Focusing on the fully adjusted model (b), several of the demographic variables were significant covariates (results not shown). African American race was positively associated with both avoidance behaviors

 Table 2
 Associations between Risk-Mitigation Behaviors and Lifetime Psychiatric Disorders

Disorder	Estimate	p	adjEst(a)	p	adjEst(b)	p
Factor 1: Avoidance b	ehaviors					
ADHD—I	0.06	0.47	0.06	0.42	0.06	0.48
ADHD—C	- 0.02	0.84	- 0.02	0.78	- 0.04	0.63
ASD	0.14	0.15	0.15	0.12	0.14	0.16
Depression	0.07	0.58	0.10	0.43	0.09	0.51
Anxiety	0.20	0.005	0.19	0.008	0.21	0.01
Behavior	- 0.05	0.57	- 0.06	0.54	- 0.08	0.40
Factor 2: Hygiene beh	naviors					
ADHD—I	- 0.07	0.40	- 0.03	0.69	- 0.03	0.69
ADHD—C	- 0.20	0.01	- 0.19	0.01	- 0.20	0.01
ASD	- 0.08	0.38	- 0.06	0.51	- 0.07	0.50
Depression	- 0.23	0.06	- 0.23	0.07	- 0.23	0.07
Anxiety	- 0.03	0.69	0.01	0.92	0.01	0.90
Behavior	- 0.13	0.16	- 0.11	0.21	- 0.12	0.21
Mask wearing behavi	or					
ADHD—I	0.03	0.29	0.04	0.24	0.04	0.21
ADHD—C	- 0.06	0.04	- 0.06	0.05	- 0.06	0.06
ASD	- 0.05	0.21	- 0.03	0.43	- 0.03	0.51
Depression	- 0.01	0.82	- 0.01	0.91	- 0.001	0.99
Anxiety	0.02	0.42	0.03	0.38	0.04	0.20
Behavior	- 0.05	0.16	- 0.05	0.22	- 0.04	0.27

Adj Est (a): Adjusted for sex, age, SES & single caregiver; Adj Est (b): Adjusted for sex, age, SES, single caregiver, and other psychological diagnoses; Bold font indicates statistical significance (p < .05). ADHD-I: attention deficit hyperactivity disorder inattentive/hyperactive type, ADHD-C: ADHD combined type; ASD: autism spectrum disorder; Depression: any depressive disorder including major depressive disorder, persistent depressive disorder, disruptive mood dysregulation disorder, depressive disorder due to another medical condition, unspecified depressive disorder, substance/medication-induced depressive disorder, other specified depressive disorder, other specified anxiety disorder; phobia, agoraphobia, panic disorder, selective mutism, unspecified anxiety disorder, other specified anxiety disorder, separation anxiety, social anxiety, specific phobia, agoraphobia, to disorder, conduct disorder, including disorder or other specified anxiety disorder; disorder including oppositional defiant disorder, conduct disorder, including disorder or other specified disruptive, impulse-control disorder

and hygiene behaviors. Age, Hispanic race/ethnicity, other race/ethnicity, or nondisclosed race/ethnicity were positively associated with hygiene behaviors. Female sex was positively associated with mask wearing. As shown in Table 2, the two factors were associated with specific mental disorders. The avoidance behavior scores were higher among youth with any anxiety disorder, across all three models. No other disorder was significantly associated with this factor. The hygiene behavior scores were lower among youth with ADHD-C across all three models. Analyzed as a separate item, mask wearing was less frequent among youth with ADHD-C in the unadjusted model (p = 0.03). However, this association was not significant after adjusting for demographics and comorbid disorders. No other mental disorder was significantly associated with mask wearing.

Discussion

The importance of risk-mitigation measures in reducing exposure and severe disease have been one of the most important public health measures in response to the prolonged nature of the COVID-19 pandemic, now in its third year. Physical distancing, avoiding touch, washing hands frequently and intensively, wearing a face mask in public, staying at home, and maintaining quarantine have been particularly challenging for youth with mental disorders. Here we report two key findings regarding the association between compliance with different risk-mitigation factors and mental disorders. First, the COVID-19 risk-mitigation behaviors tended to cluster into two factors: avoidance behaviors (avoiding groups, indoor settings, and other peoples' homes) and hygiene behaviors (using hand sanitizer, washing hands, and maintaining social distance). Second, the frequency with which parents reported that youth practiced these behaviors differed by specific mental disorders. Avoidance was higher among youth with any anxiety disorder, whereas practicing hygiene was lower among youth with ADHD-C. Mask wearing was largely unrelated to other risk-mitigation behaviors and, when examined as a separate item, was not associated with mental disorders after adjusting for demographic factors or comorbid mental disorders.

Our findings add to the limited research on the role of mental disorders in COVID-19 risk among youth, despite ample evidence showing that youth with mental disorders are at increased risk of myriad physical diseases [21]. In particular, ADHD has been shown to increase risk of inflammatory and immune-related disorders including asthma, eczema, certain allergies [22–25], respiratory infections and influenza [12], and several preventable negative outcomes including sexually transmitted infections, accidental injuries, and injury-related mortal-ity [26–28]. Psychosocial stress, anxiety, negative affect,

and depression are also associated with increased risk of acute respiratory infections as well as poorer clinical prognosis [29]. Depression has been associated with an increased risk of a developing a wide range of infections [30] including sexually transmitted diseases and poorer outcomes thereof [31, 32]. Children and adolescents with autism spectrum disorders are at increased risk of several medical conditions including immunological, gastroenterological, neurological, and other medical complaints [23]. Although the current work did not examine COVID-19 infection directly, it is consistent with the broader literature in demonstrating that youth with specific mental disorders may require more (or less) support to adhere to certain COVID-19 risk-mitigation behaviors.

There are several potential mechanisms for our findings. Youth with anxiety disorders, who were more likely to practice avoidance behaviors, may be so inclined because avoidance is a central characteristic of many anxiety disorders including social phobia, agoraphobia, social anxiety disorder, and generalized anxiety disorder. Avoidance-related manifestations of anxiety disorder may serve to mitigate COVID-19 vulnerability by reducing social contacts with others in groups, indoor settings, and other peoples' homes. The failure to comply with hygiene behaviors among youth with ADHD-C may occur through other mechanisms. Youth with ADHD-C, where both inattention and hyperactivity/impulsivity are present, may find it more challenging to comply with 6-foot distance rules and hand-cleaning practices. This may help explain the finding reported by Merzon and colleagues [15] that youth with ADHD are at increased risk of COVID-19 infection, and that the association was greater for untreated than treated ADHD. Several nonsignificant findings are notable as well. Although youth with ASD can sometimes struggle with daily living skills including maintaining personal hygiene [33] that may lead to lower compliance with hand washing and using hand sanitizer, we did not observe this finding. Youth with oppositional defiant disorder or conduct disorder, who tend to disregard social rules, were no more or less likely to consistently engage in harm-mitigation behaviors. We similarly found no independent association between depressive disorders and risk-mitigation behaviors. These interpretations are suggestive and warrant further research.

Aside from risk-mitigation compliance, there are other mechanisms by which pre-existing mental and behavioral health disorders may increase COVID-19 vulnerability. These include increased exposure to COVID-19 at home or at school due to greater household or community density, greater susceptibility due to enhanced physical disease vulnerability as described above, or poorer general health status related to obesity, physical inactivity, or familial exposure to smoking. Future research on COVID-19 vulnerability should incorporate the full range of risk factors for COVID-19 infection as well as compliance with COVID-19 riskmitigation behaviors.

To further reduce COVID-19 incidence and community transmission, it is crucial to identify risk factors for COVID infection in youth. Although some research shows that young children are less susceptible to infection than adults [34-36], other research shows that children may be as likely as adults to become infected with COVID-19 [37]. In fact, a recent epidemiologic study [38] of a pediatric sample in Virginia reported a SARS-CoV-2 infection rate (8.5%) that was higher than a sample of adults (2.4%) from a similar region and period [39]. Further, children appear to play a role in community transmission through their social interactions and hygienic habits [34], a finding that underscores the importance of risk-mitigation strategies among youth especially as the COVID-19 pandemic continues to evolve and become even more transmissible, as in the case of the most recent circulating variant (Omicron). Indeed, a recent experiment found that the Omicron variant survives longer than other variants on plastic and skin, a factor that may have contributed to the rapid community spread of Omicron [40]. Taken together, findings further underscore the importance of being vigilant about risk-mitigation behaviors to combat vulnerability to COVID-19 infection and transmission.

Study findings should be considered preliminary and with several limitations in mind. Although the current study accounted for several demographic factors and psychiatric comorbidity, other factors potentially associated with risk-mitigating behaviors were unmeasured; their role as confounders are unknown and should be examined by future research. The study relied solely on parent reports; information from self- and otherreports (e.g., teachers) may provide additional valuable information. Because HBN participants were selected for mental health concerns, the generalizability of the findings may be limited to youth from families seeking treatment. Study findings should be interpreted cautiously to avoid unintended (Additional file 1) stigmatization of youth with mental disorders. the previous sentence includes (Additional file). This should be deleted because it is not correct. No additional file should be mentioned. First, the associations between risk-mitigation behaviors and mental disorders, while statistically significant, were limited in number and modest in magnitude; as such, we caution against overstatement. Second, our synthesis is intended to underscore the importance of being vigilant about risk-mitigation behaviors (e.g., social distancing, hand washing) both generally for all youth and specifically for youth who may need frequent reminders. Focusing on behaviors rather than mental disorders, when possible, may further minimize the potential for undue scrutiny and stigmatization.

This work provides novel information on the associations between mental disorders and COVID-19 riskmitigation behaviors in youth. Reduced practice of prevention measures among those with specific types of disorders highlights the need to provide extra support to youth with ADHD, and their parents, regarding risk-mitigation behaviors to minimize the risk of COVID-19 among this vulnerable population. It may also be worthwhile to consider prioritizing vaccinations among individuals with mental and neurodevelopmental disorders [41] that may reduce their ability to prevent exposure.

Abbreviations

CRISISCoRonavIruS Health Impact SurveyCOVID-19Coronavirus disease 2019SARS-CoV-2Severe acute respiratory syndrome coronavirus 2HBNHealthy Brain NetworkREDCapResearch Electronic Data CaptureDSM-5Diagnostic and Statistical Manual of Mental Disorders, Fifth Edition

Supplementary Information

The online version contains supplementary material available at https://doi.org/10.1186/s13034-023-00561-7.

Additional file 1: Table S1. Sample Characteristics by Study Completion Status.

Author contributions

Dr. C, Dr. M, and Dr. M conceptualized and designed the study. Ms. B, Dr. P and Ms. K carried out the data management, performed the analyses, contributed to the interpretation of the results, and drafted the initial manuscript. Dr. C, Dr. M, and Dr. M contributed to the interpretation of the results and supervised the work. All authors reviewed and revised the manuscript. All authors approved the final manuscript as submitted and approved the final manuscript.

Funding

Open Access funding provided by the National Institutes of Health (NIH). This work was supported in part by the Intramural Research Program of the National Institute of Mental Health (ZIAMH002953) and Morgan Stanley. Additionally, by philanthropic gifts from Phyllis Green, Randolph Cowen, and Joe Healey to the Child Mind Institute. The views and opinions expressed in this article are those of the authors and should not be construed to represent the views of any of the sponsoring organizations, agencies, or the U.S. Government. The funding sources had no role in the design of this study and will not have any role during its execution, analyses, interpretation of the data, or decision to submit results.

Availability of data and materials

The datasets generated during and/or analyzed during the current study are available from the corresponding author on reasonable request.

Declarations

Ethics approval and consent to participate

The study was approved by the Chesapeake Institutional Review Board.

Competing interests

The authors have no conflicts of interest relevant to this article to disclose.

Received: 2 September 2022 Accepted: 10 January 2023 Published online: 24 January 2023

References

- 1. Centers for Disease Control and Prevention: https://www.cdc.gov/coron avirus/2019-ncov/prevent-getting-sick/prevention.html.
- Cheng VC, Wong SC, Chuang VW, et al. The role of community-wide wearing of face mask for control of coronavirus disease 2019 (COVID-19) epidemic due to SARS-CoV-2. J Infect. 2020;81(1):107–14.
- Teslya A, Pham TM, Godijk NG, Kretzschmar ME, Bootsma MCJ, Rozhnova G. Impact of self-imposed prevention measures and short-term government-imposed social distancing on mitigating and delaying a COVID-19 epidemic: a modelling study. PLoS Med. 2020;17(7): e1003166.
- West R, Michie S, Rubin GJ, Amlot R. Applying principles of behaviour change to reduce SARS-CoV-2 transmission. Nat Hum Behav. 2020;4(5):451–459.
- Taquet M, Luciano S, Geddes JR, Harrison PJ. Bidirectional associations between COVID-19 and psychiatric disorder: retrospective cohort studies of 62 354 COVID-19 cases in the USA. Lancet Psychiatry. 2021;8(2):130–40.
- Ceban F, Nogo D, Carvalho IP, et al. Association between mood disorders andrRisk of COVID-19 infection, hospitalization, and death: a systematic review and meta-analysis. JAMA Psychiat. 2021;78(10):1079–91.
- Vai B, Mazza MG, Delli Colli C, et al. Mental disorders and risk of COVID-19-related mortality, hospitalisation, and intensive care unit admission: a systematic review and meta-analysis. Lancet Psychiatry. 2021;8(9):797–812.
- Wang QQ, Kaelber DC, Xu R, Volkow ND. Correction: COVID-19 risk and outcomes in patients with substance use disorders: analyses from electronic health records in the United States. Mol Psychiatry. 2021;26(1):40.
- Wang QQ, Kaelber DC, Xu R, Volkow ND. COVID-19 risk and outcomes in patients with substance use disorders: analyses from electronic health records in the United States. Mol Psychiatry. 2021;26(1):30–9.
- Fond G, Nemani K, Etchecopar-Etchart D, et al. Association between mental health disorders and mortality among patients with COVID-19 in 7 countries: a systematic review and meta-analysis. JAMA Psychiat. 2021;78(11):1208–17.
- 11. Kompaniyets L, Pennington AF, Goodman AB, et al. Underlying medical conditions and severe illness among 540,667 adults hospitalized with COVID-19, March 2020-March 2021. Prev Chronic Dis. 2021;18:E66.
- 12. Li DJ, Chen YL, Hsiao RC, Chen HL, Yen CF. Risk of respiratory infectious diseases and the role of methylphenidate in children with attention-deficit/hyperactivity disorder: a population-based cohort study. Int J Environ Res Public Health. 2021. https://doi.org/10.3390/ijerph18115824.
- Toubasi AA, AbuAnzeh RB, Tawileh HBA, Aldebei RH, Alryalat SAS. A metaanalysis: the mortality and severity of COVID-19 among patients with mental disorders. Psychiatry Res. 2021;299: 113856.
- Centers for Disease Control and Prevention: https://www.cdc.gov/coron avirus/2019-ncov/need-extra-precautions/people-with-medicalconditio ns.html.
- Merzon E, Manor I, Rotem A, et al. ADHD as a risk factor for infection with covid-19. J Atten Disord. 2021;25(13):1783–90.
- Alexander LM, Escalera J, Ai L, et al. An open resource for transdiagnostic research in pediatric mental health and learning disorders. Sci Data. 2017;4: 170181.
- 17. Coronavirus Health Impact Survey: http://www.crisissurvey.org/.
- Barratt W. The Barratt simplified measure of social status (BSMSS): Measuring SES. Unpublished manuscript. 2006: http://socialclassoncampus.blogs pot.com/2012/06/barratt-simplified-measure-of-social.html.

- Kaufman J, Birmaher B, Brent D, et al. Schedule for affective disorders and schizophrenia for school-age children-present and lifetime version (K-SADS-PL): initial reliability and validity data. J Am Acad Child Adolesc Psychiatry. 1997;36(7):980–8.
- 20. R-Project. The R Project for Statistical Computing. https://www.r-project. org/.
- Merikangas KR, Calkins ME, Burstein M, et al. Comorbidity of physical and mental disorders in the neurodevelopmental genomics cohort study. Pediatrics. 2015;135(4):e927-938.
- Miyazaki C, Koyama M, Ota E, et al. Allergic diseases in children with attention deficit hyperactivity disorder: a systematic review and metaanalysis. BMC Psychiatry. 2017;17(1):120.
- Muskens JB, Velders FP, Staal WG. Medical comorbidities in children and adolescents with autism spectrum disorders and attention deficit hyperactivity disorders: a systematic review. Eur Child Adolesc Psychiatry. 2017;26(9):1093–103.
- 24. Schans JV, Çiçek R, de Vries TW, Hak E, Hoekstra PJ. Association of atopic diseases and attention-deficit/hyperactivity disorder: a systematic review and meta-analyses. Neurosci Biobehav Rev. 2017;74(Pt A):139–48.
- Schmitt J, Buske-Kirschbaum A, Roessner V. Is atopic disease a risk factor for attention-deficit/hyperactivity disorder? A systematic review Allergy. 2010;65(12):1506–24.
- Chen VC, Chan HL, Wu SI, et al. Attention-deficit/hyperactivity disorder and mortality risk in Taiwan. JAMA Netw Open. 2019;2(8): e198714.
- Chen VC, Yang YH, Yu Kuo T, et al. Methylphenidate and the risk of burn injury among children with attention-deficit/hyperactivity disorder. Epidemiol Psychiatr Sci. 2020;29: e146.
- Chung W, Jiang SF, Paksarian D, et al. Trends in the prevalence and incidence of attention-deficit/hyperactivity disorder among adults and children of different racial and ethnic groups. JAMA Netw Open. 2019;2(11): e1914344.
- Falagas ME, Karamanidou C, Kastoris AC, Karlis G, Rafailidis PI. Psychosocial factors and susceptibility to or outcome of acute respiratory tract infections. Int J Tuberc Lung Dis. 2010;14(2):141–8.
- Andersson NW, Goodwin RD, Okkels N, et al. Depression and the risk of severe infections: Prospective analyses on a nationwide representative sample. Int J Epidemiol. 2016;45(1):131–9.
- Benton TD, Kee Ng WY, Leung D, Canetti A, Karnik N. Depression among youth living with HIV/AIDS. Child Adolesc Psychiatr Clin N Am. 2019;28(3):447–59.
- Khan MR, Kaufman JS, Pence BW, et al. Depression, sexually transmitted infection, and sexual risk behavior among young adults in the United States. Arch Pediatr Adolesc Med. 2009;163(7):644–52.
- Wertasik J, Kubina R. Interventions to improve personal care skills for individuals with autism: a review of the Literature. Rev J Autism Dev Disord. 2017;4:50–60.
- Dattner I, Goldberg Y, Katriel G, et al. The role of children in the spread of COVID-19: Using household data from Bnei Brak, Israel, to estimate the relative susceptibility and infectivity of children. PLoS Comput Biol. 2021;17(2): e1008559.
- Davies NG, Klepac P, Liu Y, Prem K, Jit M, Eggo RM. Age-dependent effects in the transmission and control of COVID-19 epidemics. Nat Med. 2020;26(8):1205–11.
- Goldstein E, Lipsitch M, Cevik M. On the effect of age on the transmission of SARS-CoV-2 in households, schools, and the community. J Infect Dis. 2021;223(3):362–9.
- Bi Q, Wu Y, Mei S, et al. Epidemiology and transmission of COVID-19 in 391 cases and 1286 of their close contacts in Shenzhen, China: a retrospective cohort study. Lancet Infect Dis. 2020;20(8):911–9.
- Levorson RE, Christian E, Hunter B, et al. A cross-sectional investigation of SARS-CoV-2 seroprevalence and associated risk factors in children and adolescents in the United States. PLoS ONE. 2021;16(11): e0259823.
- Rogawski McQuade ET, Guertin KA, Becker L, et al. Assessment of seroprevalence of SARS-CoV-2 and risk factors associated with COVID-19 infection among outpatients in Virginia. JAMA Netw Open. 2021;4(2): e2035234.
- Hirose R, Itoh Y, Ikegaya H, et al. Differences in environmental stability among SARS-CoV-2 variants of concern: Omicron has higher stability. bioRxiv. 2022;2(4):838.

 Hotez E, Hotez PJ, Rosenau KA, Kuo AA. Prioritizing COVID-19 vaccinations for individuals with intellectual and developmental disabilities. EClinical-Medicine. 2021;32: 100749.

Publisher's Note

Springer Nature remains neutral with regard to jurisdictional claims in published maps and institutional affiliations.

Ready to submit your research? Choose BMC and benefit from:

- fast, convenient online submission
- thorough peer review by experienced researchers in your field
- rapid publication on acceptance
- support for research data, including large and complex data types
- gold Open Access which fosters wider collaboration and increased citations
- maximum visibility for your research: over 100M website views per year

At BMC, research is always in progress.

Learn more biomedcentral.com/submissions

